Front Range Community College

Student Demographics by Academic Year

Unduplicated Headcount by Academic Year

	AY03	AY04	AY05	AY06	AY07	AY08	AY09	AY10	AY11	AY12	AY13
Unduplicated Headcount	23,108	23,926	24,238	23,648	22,785	23,380	24,738	28,558	30,391	31,052	30,460

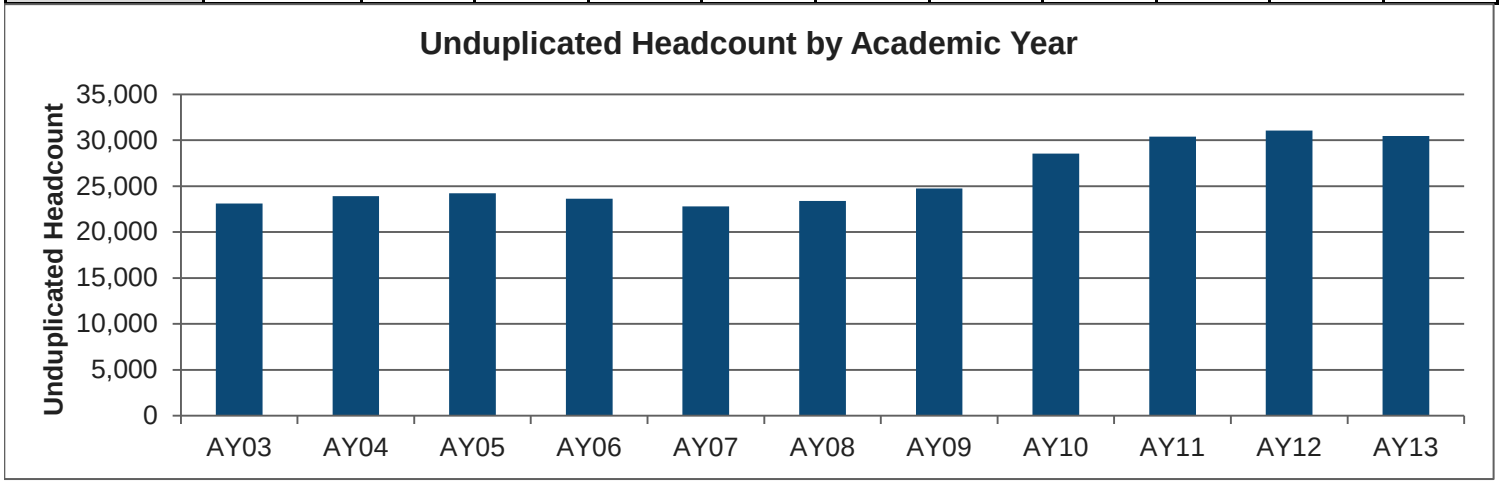

Gender by Academic Year

	AY03	AY04	AY05	AY06	AY07	AY08	AY09	AY10	AY11	AY12	AY13
Female	58.9%	59.5%	59.7%	59.5%	59.1%	58.2%	57.4%	57.4%	57.5%	57.8%	57.5%
Male	41.1%	40.5%	40.3%	40.5%	40.9%	41.8%	42.6%	42.6%	42.5%	42.1%	42.5%

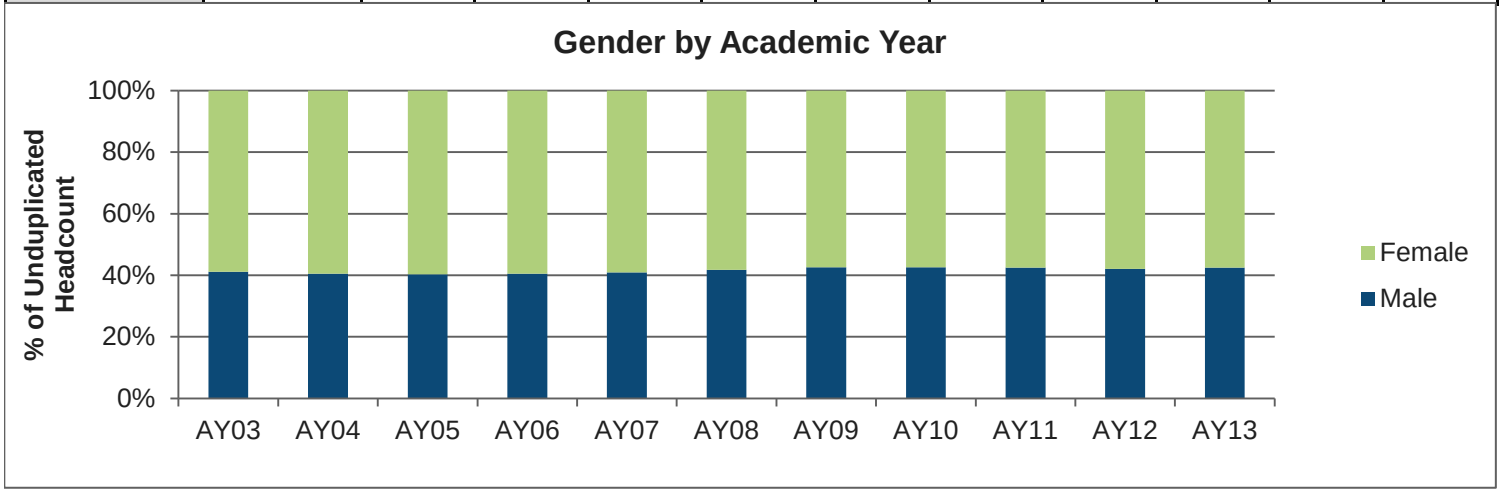

Front Range Community College

Student Demographics by Academic Year

Full-time/Part-time by Academic Year

	AY03	AY04	AY05	AY06	AY07	AY08	AY09	AY10	AY11	AY12	AY13
Full-Time	26.3%	23.4%	28.7%	28.7%	29.7%	27.9%	33.4%	30.0%	28.7%	21.9%	22.3%
Part-Time	73.7%	76.6%	71.3%	71.8%	70.8%	72.1%	66.6%	70.0%	71.3%	78.1%	77.7%

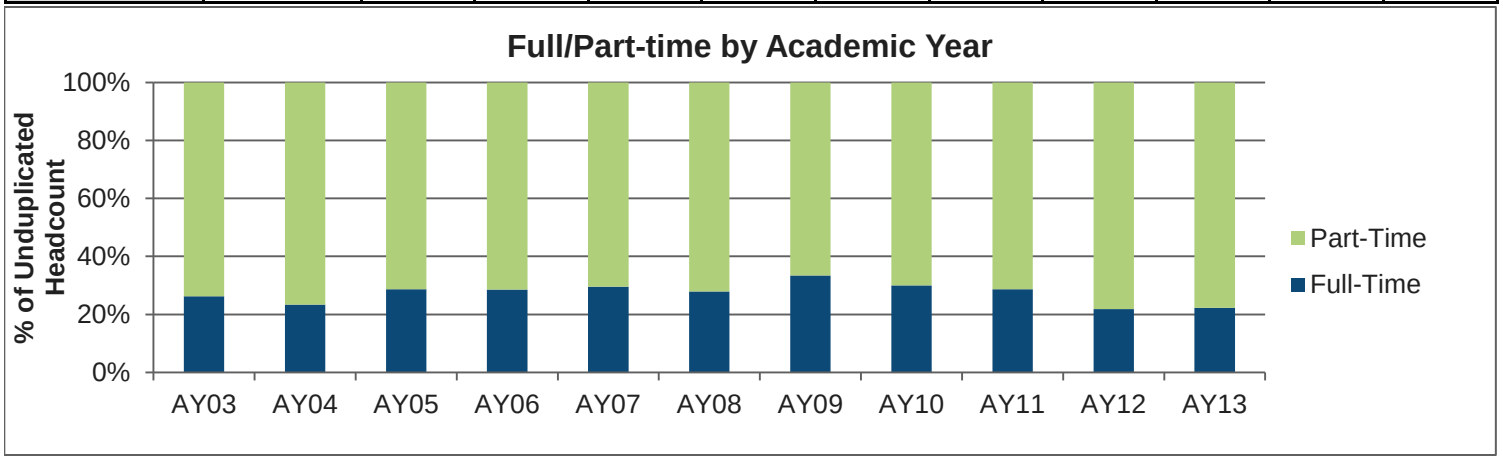

Race/Ethnicity by Academic Year

	AY03	AY04	AY05	AY06	AY07	AY08	AY09	AY10	AY11	AY12	AY13
Minority	16.8%	17.3%	17.2%	17.8%	18.1%	18.4%	18.8%	18.8%	19.4%	20.0%	21.1%
Non-Minority	78.9%	78.2%	77.8%	76.9%	76.8%	76.9%	76.4%	74.2%	72.0%	72.7%	72.0%
Unreported	4.2%	4.4%	5.0%	5.3%	5.1%	4.7%	4.8%	7.0%	8.6%	7.3%	6.9%

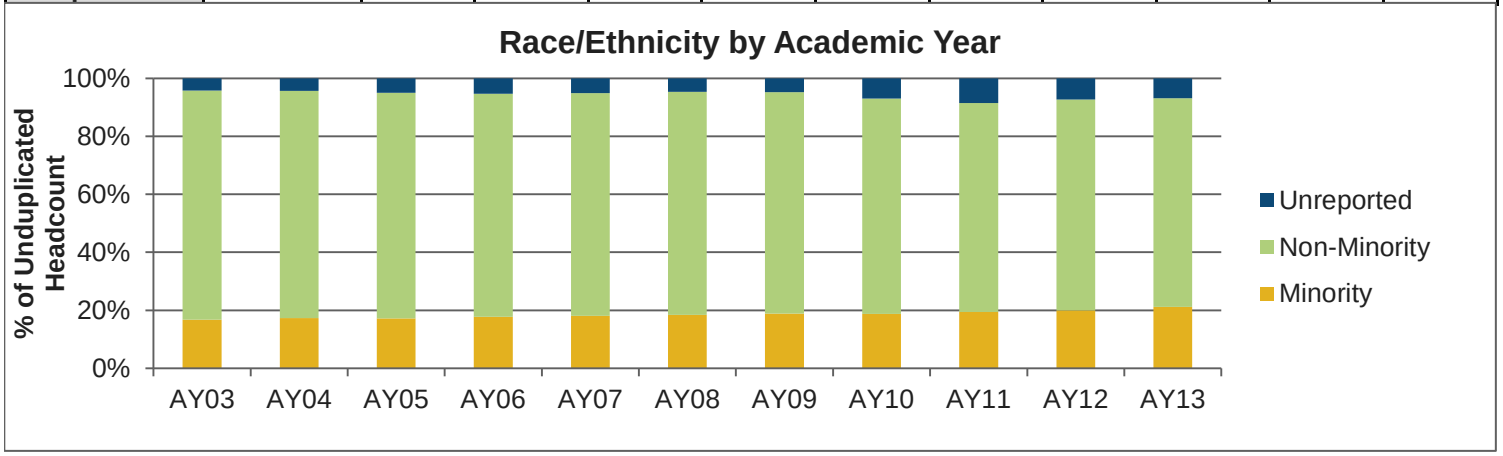

Front Range Community College

Student Demographics by Academic Year

Residency by Academic Year

	AY03	AY04	AY05	AY06	AY07	AY08	AY09	AY10	AY11	AY12	AY13
Resident	94.1%	94.6%	94.1%	93.8%	92.1%	92.5%	93.0%	92.7%	92.1%	91.2%	91.1%
Non-Resident	5.9%	5.4%	5.9%	6.2%	7.9%	7.5%	7.0%	7.3%	7.9%	8.8%	8.9%

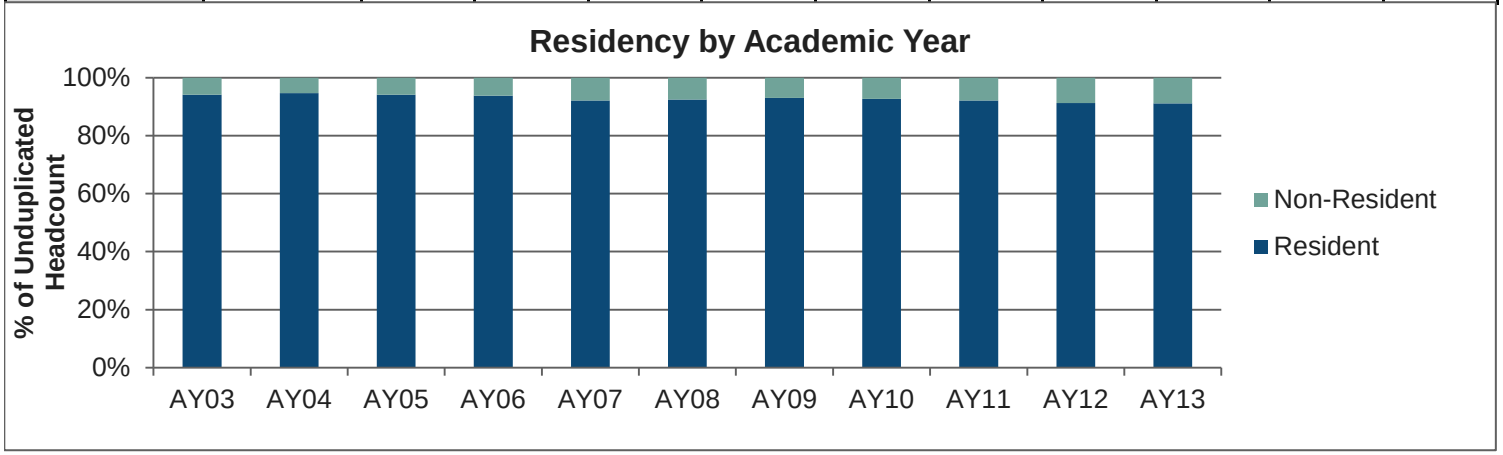

Age by Academic Year
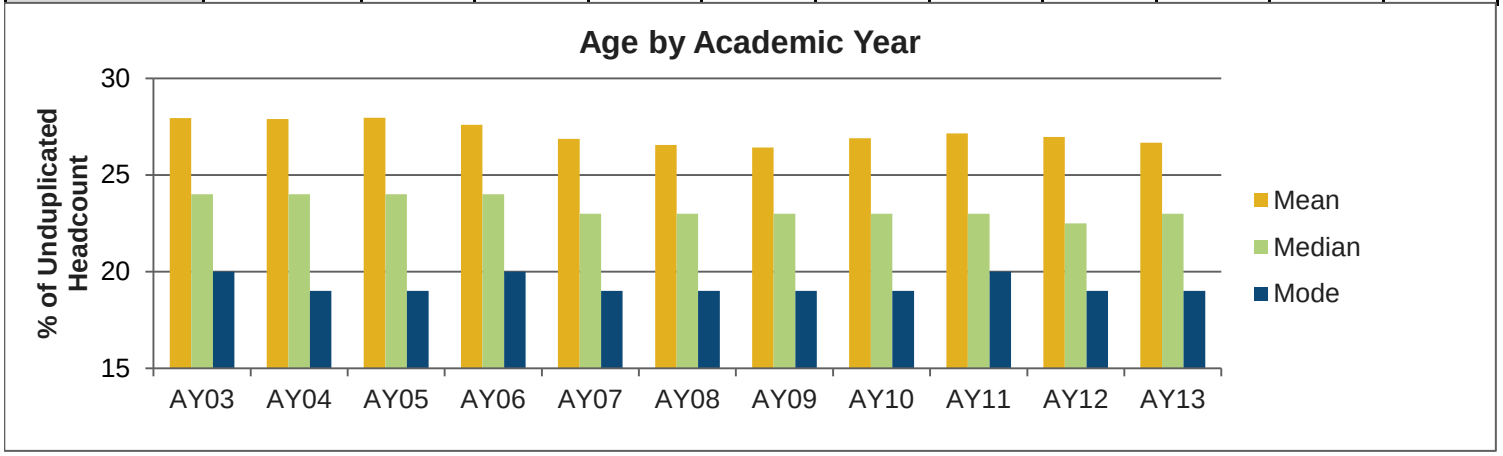
	AY03	AY04	AY05	AY06	AY07	AY08	AY09	AY10	AY11	AY12	AY13
Mean	27.9	27.9	28.0	27.6	26.9	26.6	26.4	26.9	27.2	27.0	26.7
Median	24	24	24	24	23	23	23	23	23	23	23
Mode	20	19	19	20	19	19	19	19	20	19	19